	REVISIONS		
REV	DESCRIPTION	DATE	APPROVED
А	REVISED PER NEW CODE	10/11/2021	R.L.

NOTES:


- 1. THE PRODUCT SHOWN HEREIN IS DESIGNED AND MANUFACTURED TO COMPLY WITH REQUIREMENTS OF THE 2018 IBC AND 2018 IRC.
- 2. WOOD FRAMING AND MASONRY OPENING TO BE DESIGNED AND ANCHORED TO PROPERLY TRANSFER ALL LOADS TO STRUCTURE. FRAMING AND MASONRY OPENING IS THE RESPONSIBILITY OF THE ARCHITECT OR ENGINEER OF RECORD.
- 3. 1X BUCK OVER MASONRY/CONCRETE IS OPTIONAL.
- 4. WHERE SHIM OR BUCK THICKNESS IS LESS THAN 1-1/2" UNITS MUST BE ANCHORED THROUGH THE FRAME IN ACCORDANCE WITH MANUFACTURER'S PUBLISHED INSTALLATION INSTRUCTIONS. ANCHORS SHALL BE SECURELY FASTENED DIRECTLY INTO MASONRY, CONCRETE OR OTHER STRUCTURAL SUBSTRATE MATERIAL.
- 5. WHERE WOOD BUCK THICKNESS IS 1-1/2" OR GREATER, BUCK SHALL BE SECURELY FASTENED TO MASONRY, CONCRETE OR OTHER STRUCTURAL SUBSTRATE. UNITS MAY BE ANCHORED THROUGH FRAME TO SECURED WOOD BUCK IN ACCORDANCE WITH MANUFACTURER'S PUBLISHED INSTALLATION INSTRUCTIONS.
- 6. WHERE 1X BUCK IS NOT USED DISSIMILAR MATERIALS MUST BE SEPARATED WITH APPROVED COATING OR MEMBRANE. SELECTION OF COATING OR MEMBRANE IS THE RESPONSIBILITY OF THE ARCHITECT OR ENGINEER OF RECORD.
- 7. BUCKS SHALL EXTEND BEYOND UNIT FRAME INTERIOR FACE SO THAT FULL FRAME SUPPORT IS PROVIDED.
- 8. SHIM AS REQUIRED AT EACH ANCHOR LOCATION WITH LOAD BEARING SHIM. SHIM WHERE SPACE OF 1/16" OR GREATER OCCURS. MAXIMUM ALLOWABLE SHIM STACK TO BE 1/4".
- 9. SHIMS SHALL BE LOCATED, APPLIED AND MADE FROM MATERIALS AND THICKNESS CAPABLE OF SUSTAINING APPLICABLE LOADS.
- 10. WIND LOAD DURATION FACTOR Cd=1.6 WAS USED FOR WOOD ANCHOR CALCULATIONS.
- 11. FRAME MATERIAL: EXTRUDED RIGID PVC.
- 12. UNITS MUST BE GLAZED PER ASTM E1300.
- 13. APPROVED IMPACT PROTECTIVE SYSTEM IS REQUIRED FOR THIS PRODUCT IN WIND BORNE DEBRIS REGIONS.
- 14. FOR ANCHORING THROUGH FRAME INTO WOOD FRAMING OR 2X BUCK USE #8 WOOD SCREWS WITH SUFFICIENT LENGTH TO ACHIEVE A 1 1/4" MINIMUM EMBEDMENT INTO SUBSTRATE. LOCATE ANCHORS AS SHOWN IN ELEVATIONS AND INSTALLATION DETAILS.

- 15. FOR ANCHORING THROUGH FRAME INTO MASONRY/CONCRETE USE 3/16" TAPCONS WITH SUFFICIENT LENGTH TO ACHIEVE A 1 1/4" MINIMUM EMBEDMENT INTO SUBSTRATE WITH 2" MINIMUM EDGE DISTANCE. LOCATE ANCHORS AS SHOWN IN ELEVATIONS AND INSTALLATION DETAILS.
- 16. FOR ANCHORING THROUGH FRAME INTO METAL STRUCTURE USE #8 SMS OR SELF DRILLING SCREWS WITH SUFFICIENT LENGTH TO ACHIEVE 3 THREADS MINIMUM BEYOND STRUCTURE INTERIOR WALL. LOCATE ANCHORS AS SHOWN IN ELEVATIONS AND INSTALLATION DETAILS.
- 17. ALL FASTENERS TO BE CORROSION RESISTANT.
- 18. INSTALLATION ANCHORS SHALL BE INSTALLED IN ACCORDANCE WITH ANCHOR MANUFACTURER'S INSTALLATION INSTRUCTIONS AND ANCHORS SHALL NOT BE USED IN SUBSTRATES WITH STRENGTHS LESS THAN THE MINIMUM STRENGTH SPECIFIED BELOW: A. WOOD: MINIMUM SPECIFIC GRAVITY OF G=0.42
  - B. CONCRETE: MINIMUM COMPRESSIVE STRENGTH OF 2,000 PSI.
  - C. MASONRY: HOLLOW/FILLED BLOCK PER ASTM C90 WITH Fm=2,000PSI MINIMUM.
  - D. METAL STRUCTURE: STEEL 18GA (.048") FY=33KSI/FU=52KSI OR ALUMINUM 6063-T5 FU=30KSI 1/8" THICK MINIMUM

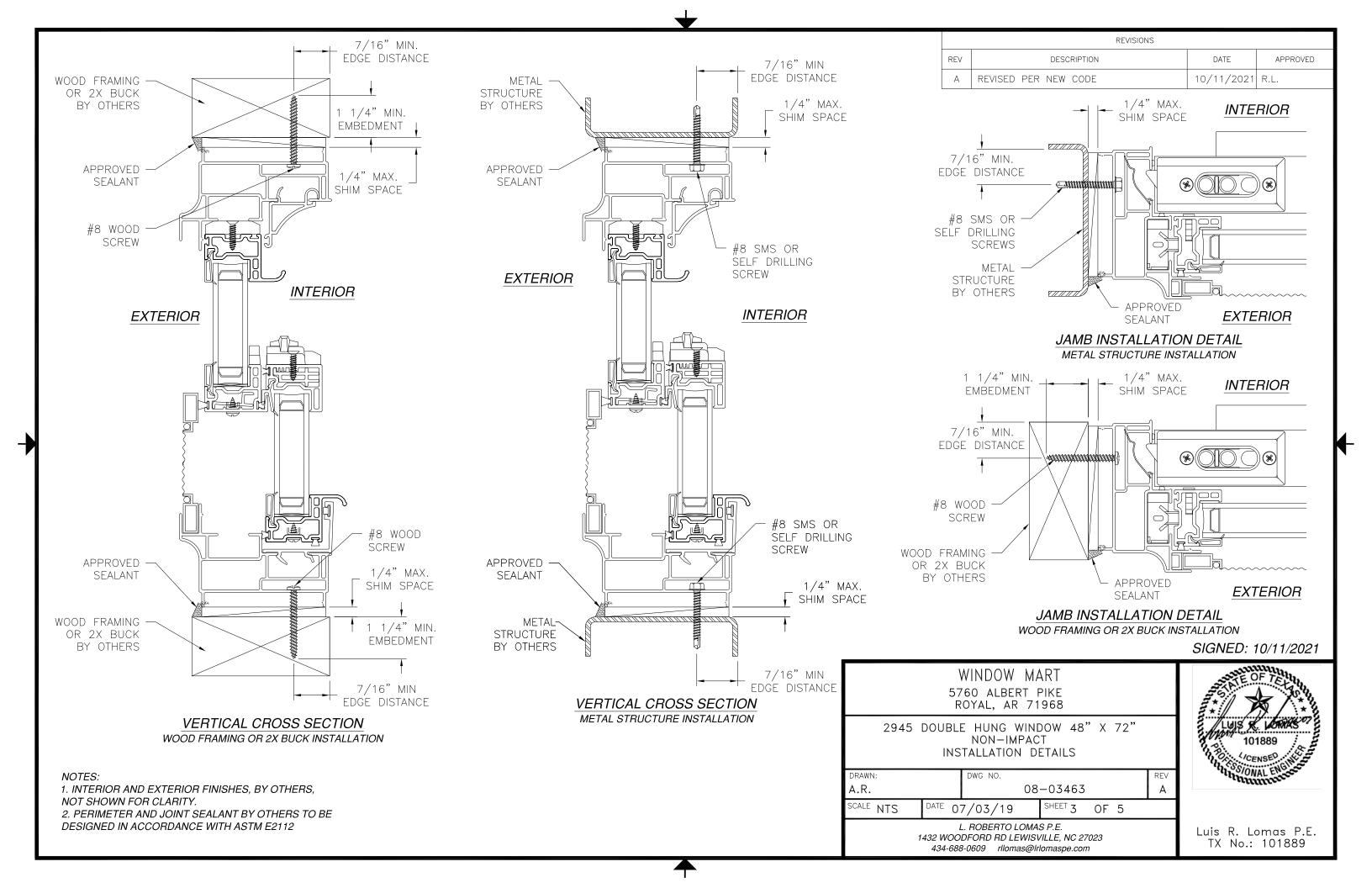
			57	60 ALBEI OYAL, AR	
		2945 DOUBLE HUN			
	TABLE OF CONTENTS			NON–IM Note	
SHEET NO.	DESCRIPTION	DRAWN:		DWG NO.	
1	NOTES	A.R.			
2	ELEVATION	<sup>SCALE</sup> NTS	DATE 0	7/03/19	
3 - 4	INSTALLATION DETAILS	L. ROBERTO 1432 WOODFORD RD L 434-688-0609 rilor			
5	COMPONENTS				
	<b>\</b>				

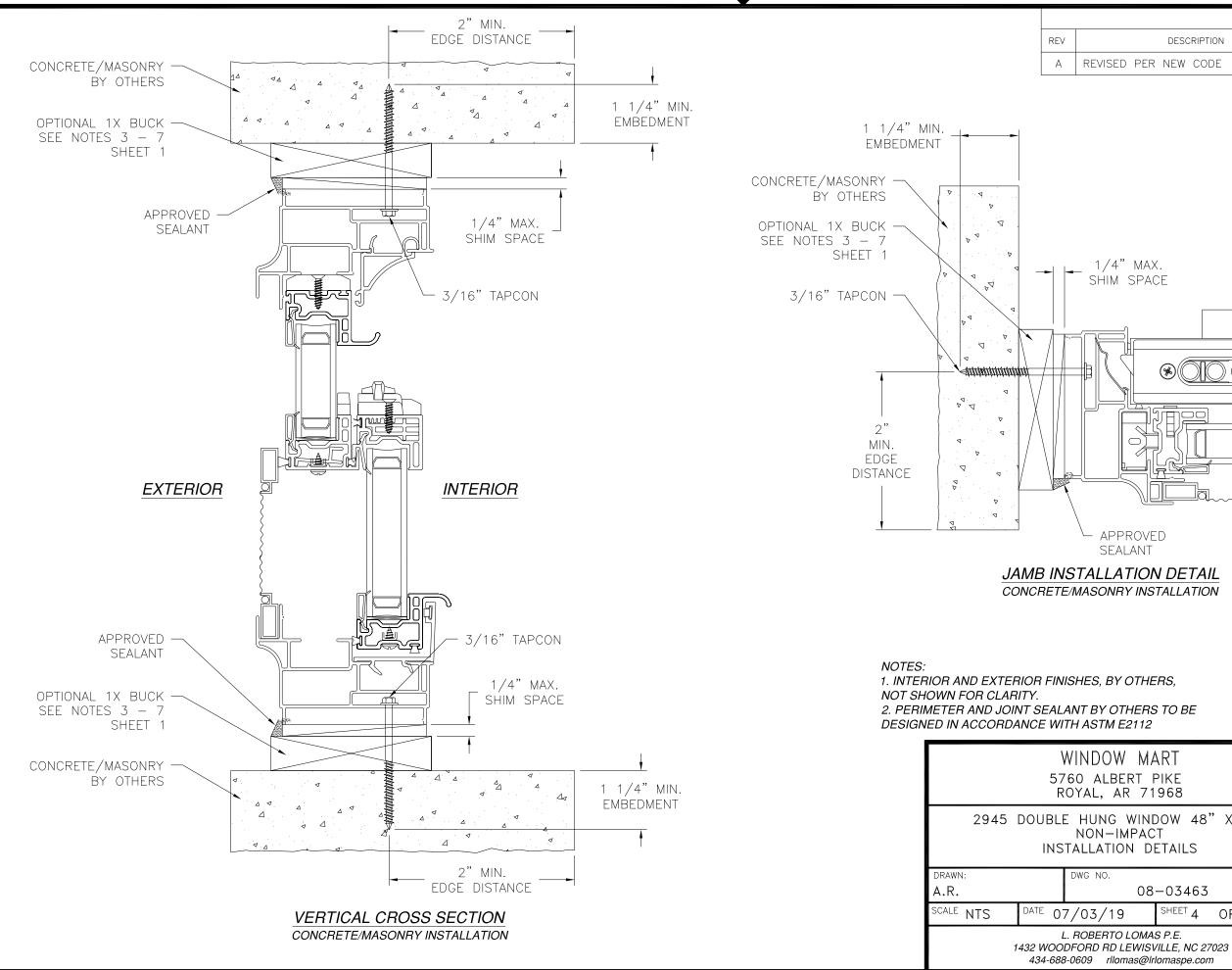
	SIGNED: 10/11/2021
WINDOW MART 5760 albert pike royal, ar 71968	DF 7
ELE HUNG WINDOW 48" X 72" NON-IMPACT NOTES	LUIS C. LONAS 101889
DWG NO. REV A	"and solonal Encourse
07/03/19 SHEET 1 OF 5	
L. ROBERTO LOMAS P.E. DODFORD RD LEWISVILLE, NC 27023 688-0609 rllomas@lrlomaspe.com	Luis R. Lomas P.E. TX No.: 101889

OLONED ADVANOADA



	REVISIONS					
	REV	DESCRIPTION		DATE	APPROVED	
	A	REVISED PER NEW CODE		10/11/2021	R.L.	
	576	INDOW MART		A S S S S S S S S S S S S S S S S S S S	DF TELSUS	
2945 DOU	JBLE	YAL, AR 71968 HUNG WINDOW 48"X 72 NON-IMPACT ELEVATION	2"		1889 NSE <sup>O</sup>	
DRAWN: A.R.		WG NO. 08-03463	REV A	12255/0N	AL ENGUIST	
SCALE NTS		/03/19 SHEET 2 OF 5 ROBERTO LOMAS P.E.		Luis R. Lo		

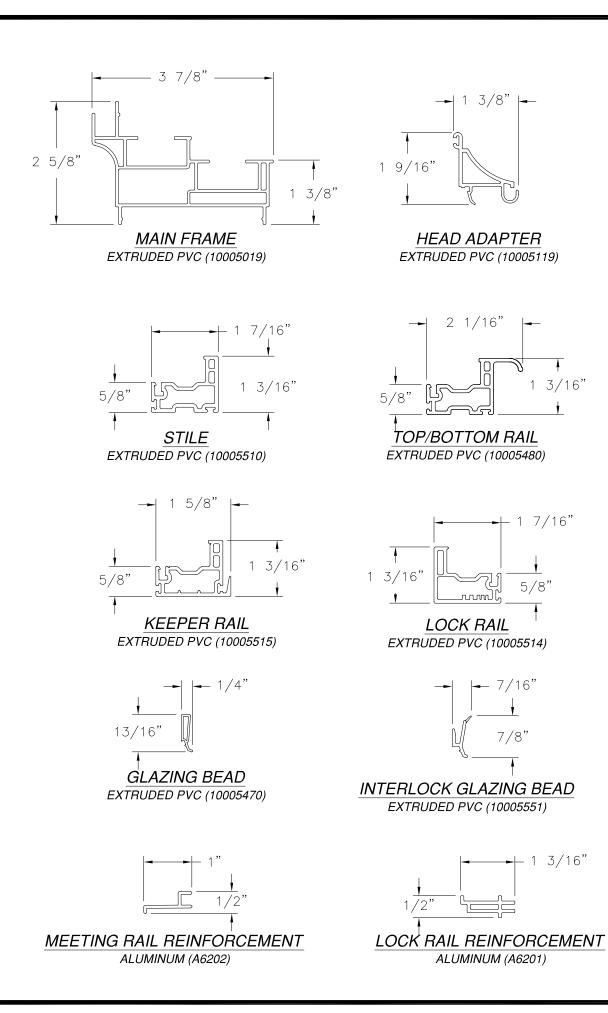


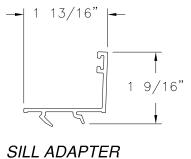


 $\mathbf{T}$ 

REVISIONS		
DESCRIPTION	DATE	APPROVED
ED PER NEW CODE	10/11/2021	R.L.
4" MAX. M SPACE INTERIOR	2	
PROVED EXTERIOR	7	
ALANT <u>EXTERNO</u>	_	
ATION DETAIL IRY INSTALLATION		
Y OTHERS,		
OTHERS TO BE I E2112	SIGNED:	10/11/2021
W MART bert pike ar 71968	A PARTY AND A PART	F TELYNNAR XXXXXXXXXXXXXXXXXXXXXXXXXXXXXXXXXXX
G WINDOW 48" X 72" IMPACT ION DETAILS	0.0	NSE <sup>D</sup>
08-03463 REV	·122222	AL CLOCK
9 <sup>SHEET</sup> 4 OF 5		

Luis R. Lomas P.E. TX No.: 101889





## EXTRUDED PVC (10005126)

				REVISIO	NS		
	REV		DESCRIPTIO	DN		DATE	APPROVED
	A	REVISED PER	NEW COD	E		10/11/2021	R.L.
						SIGNED:	
	\٨/		рт			221212	unin.
	576	INDOW MAI 0 albert pi yal, ar 719	KE			ALL CALL	
2945 DOU		HUNG WINDO NON-IMPACT COMPONENTS		X 72"			1889
drawn: A.R.			03463		rev A		AL ENVIRON
SCALE NTS	<sup>E</sup> 07/	/03/19	<sup>SHEET</sup> 5	OF 5			