REVISIONS						
REV	DESCRIPTION	DATE	APPROVED			
А	REVISED PER NEW STANDARDS	09/17/2020	R.L.			

NOTES:

- 1. THE PRODUCT SHOWN HEREIN IS DESIGNED AND MANUFACTURED TO COMPLY WITH REQUIREMENTS OF THE 2018 IBC AND 2018 IRC.
- 2. WOOD FRAMING AND MASONRY OPENING TO BE DESIGNED AND ANCHORED TO PROPERLY TRANSFER ALL LOADS TO STRUCTURE. FRAMING AND MASONRY OPENING IS THE RESPONSIBILITY OF THE ARCHITECT OR ENGINEER OF RECORD.
- 3. 1X BUCK OVER MASONRY/CONCRETE IS OPTIONAL.
- 4. WHERE SHIM OR BUCK THICKNESS IS LESS THAN 1-1/2" UNITS MUST BE ANCHORED THROUGH THE FRAME IN ACCORDANCE WITH MANUFACTURER'S PUBLISHED INSTALLATION INSTRUCTIONS. ANCHORS SHALL BE SECURELY FASTENED DIRECTLY INTO MASONRY, CONCRETE OR OTHER STRUCTURAL SUBSTRATE MATERIAL.
- 5. WHERE WOOD BUCK THICKNESS IS 1-1/2" OR GREATER, BUCK SHALL BE SECURELY FASTENED TO MASONRY, CONCRETE OR OTHER STRUCTURAL SUBSTRATE. UNITS MAY BE ANCHORED THROUGH FRAME TO SECURED WOOD BUCK IN ACCORDANCE WITH MANUFACTURER'S PUBLISHED INSTALLATION INSTRUCTIONS.
- 6. WHERE 1X BUCK IS NOT USED DISSIMILAR MATERIALS MUST BE SEPARATED WITH APPROVED COATING OR MEMBRANE. SELECTION OF COATING OR MEMBRANE IS THE RESPONSIBILITY OF THE ARCHITECT OR ENGINEER OF RECORD.
- 7. BUCKS SHALL EXTEND BEYOND UNIT FRAME INTERIOR FACE SO THAT FULL FRAME SUPPORT IS PROVIDED.
- 8. SHIM AS REQUIRED AT EACH ANCHOR LOCATION WITH LOAD BEARING SHIM. SHIM WHERE SPACE OF 1/16" OR GREATER OCCURS. MAXIMUM ALLOWABLE SHIM STACK TO BE 1/4".
- 9. SHIMS SHALL BE LOCATED, APPLIED AND MADE FROM MATERIALS AND THICKNESS CAPABLE OF SUSTAINING APPLICABLE LOADS.
- 10. WIND LOAD DURATION FACTOR Cd=1.6 WAS USED FOR WOOD ANCHOR CALCULATIONS.
- 11. FRAME MATERIAL: EXTRUDED RIGID PVC.
- 12. UNITS MUST BE GLAZED PER ASTM E1300.
- 13. APPROVED IMPACT PROTECTIVE SYSTEM <u>IS REQUIRED</u> FOR THIS PRODUCT IN WIND BORNE DEBRIS REGIONS.
- 14. FOR ANCHORING THROUGH FRAME INTO WOOD FRAMING OR 2X BUCK USE #8 WOOD SCREWS WITH SUFFICIENT LENGTH TO ACHIEVE A 1 1/4" MINIMUM EMBEDMENT INTO SUBSTRATE. LOCATE ANCHORS AS SHOWN IN ELEVATIONS AND INSTALLATION DETAILS.

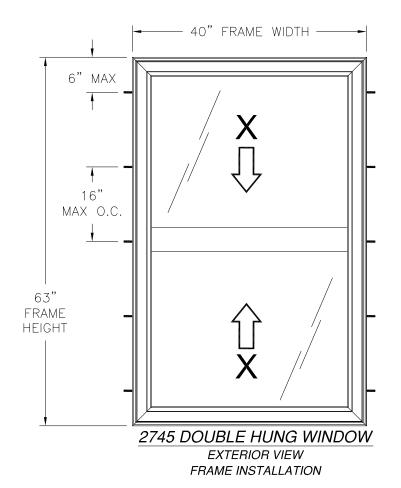
- 15. FOR ANCHORING THROUGH FRAME INTO MASONRY/CONCRETE USE 3/16" TAPCONS WITH SUFFICIENT LENGTH TO ACHIEVE A 1 1/4" MINIMUM EMBEDMENT INTO SUBSTRATE WITH 2" MINIMUM EDGE DISTANCE. LOCATE ANCHORS AS SHOWN IN ELEVATIONS AND INSTALLATION DETAILS.
- 16. FOR ANCHORING THROUGH FRAME INTO METAL STRUCTURE USE #8 SMS OR SELF DRILLING SCREWS WITH SUFFICIENT LENGTH TO ACHIEVE 3 THREADS MINIMUM BEYOND STRUCTURE INTERIOR WALL. LOCATE ANCHORS AS SHOWN IN ELEVATIONS AND INSTALLATION DETAILS.
- 17. ALL FASTENERS TO BE CORROSION RESISTANT.
- 18. INSTALLATION ANCHORS SHALL BE INSTALLED IN ACCORDANCE WITH ANCHOR MANUFACTURER'S INSTALLATION INSTRUCTIONS AND ANCHORS SHALL NOT BE USED IN SUBSTRATES WITH STRENGTHS LESS THAN THE MINIMUM STRENGTH SPECIFIED BELOW:
 - A. WOOD: MINIMUM SPECIFIC GRAVITY OF G=0.42
 - B. CONCRETE: MINIMUM COMPRESSIVE STRENGTH OF 2,000 PSI.
 - C. MASONRY: HOLLOW/FILLED BLOCK PER ASTM C90 WITH Fm=2,000PSI MINIMUM.
 - D. METAL STRUCTURE: STEEL 18GA (.048") FY=33KSI/FU=52KSI OR ALUMINUM 6063-T5 FU=30KSI .125" THICK MINIMUM

SIGNED: 09/17/2020

Luis R. Lomas P.E. TX No.: 101889

		WINDOW MART				
		5760 ALBERT PIKE ROYAL, AR 71968				
		SERIES 2745 VINYL DOUBLE HUNG WINDOW 40" X 63" NON-IMPACT				
	TABLE OF CONTENTS	NOTES				
SHEET NO.	DESCRIPTION	DRAWN: DWG NO.			REV	
1	NOTES	A.R.		08-03479		Α
2	ELEVATION	SCALE NTS	DATE 0	7/30/19	SHEET 1 OF 5	
3 - 4	INSTALLATION DETAILS	L. ROBERTO LOMAS P.E. 1432 WOODFORD RD LEWISVILLE, NC 27023 434-688-0609 rllomas@lrlomaspe.com				
5	COMPONENTS					





NOTES:

- 1. TOP SASH SIZE: 35 3/8" X 29 3/4"
- 2. BOTTOM SASH SIZE: 36 3/8" X 30 3/4"
- 3. TOP SASH D.L.O.: 32 3/4" X 27 1/8"
- 4. BOTTOM SASH D.L.O.: 33 3/4" X 28 1/8"

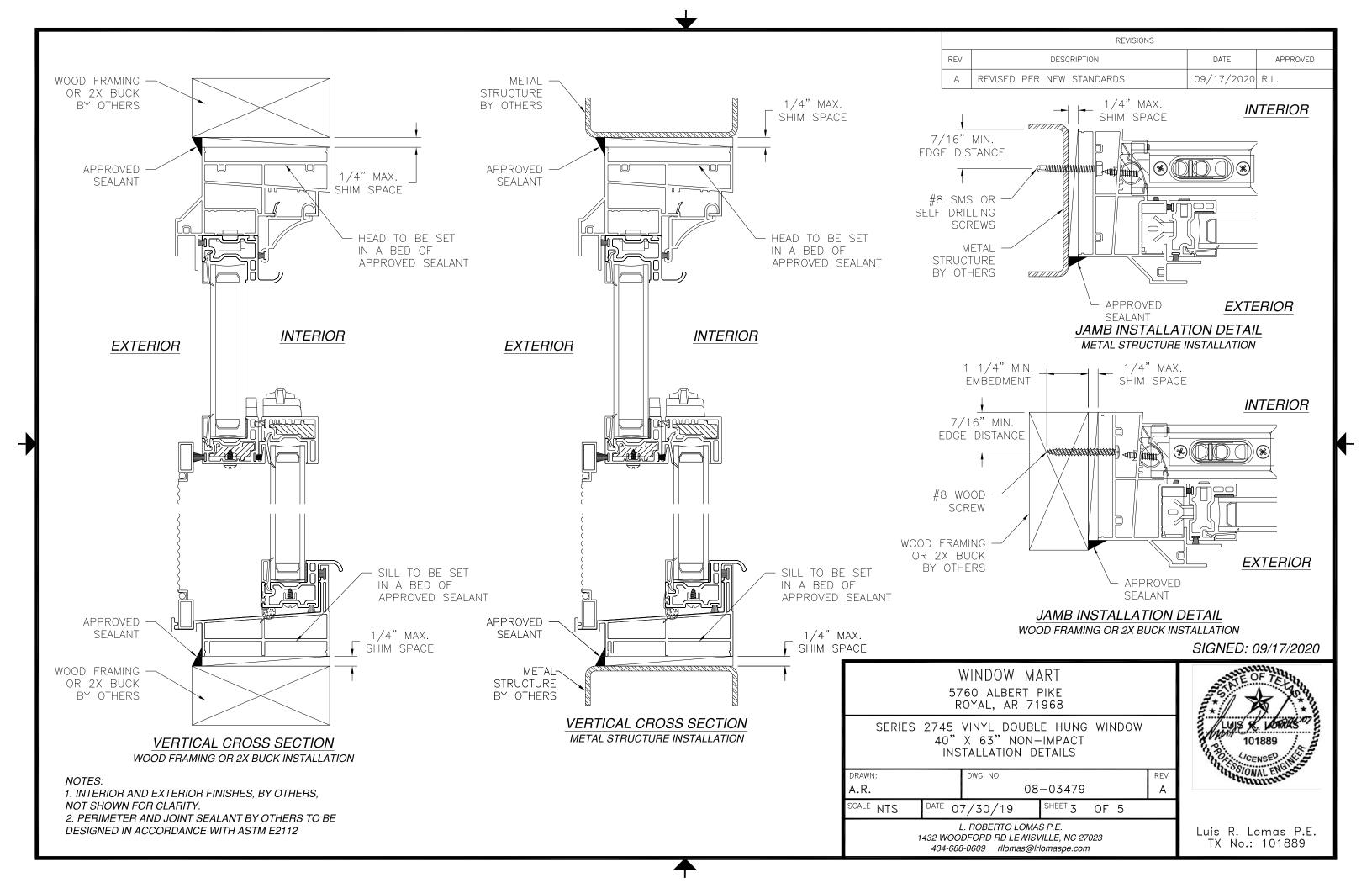
SIGNED: 09/17/2020

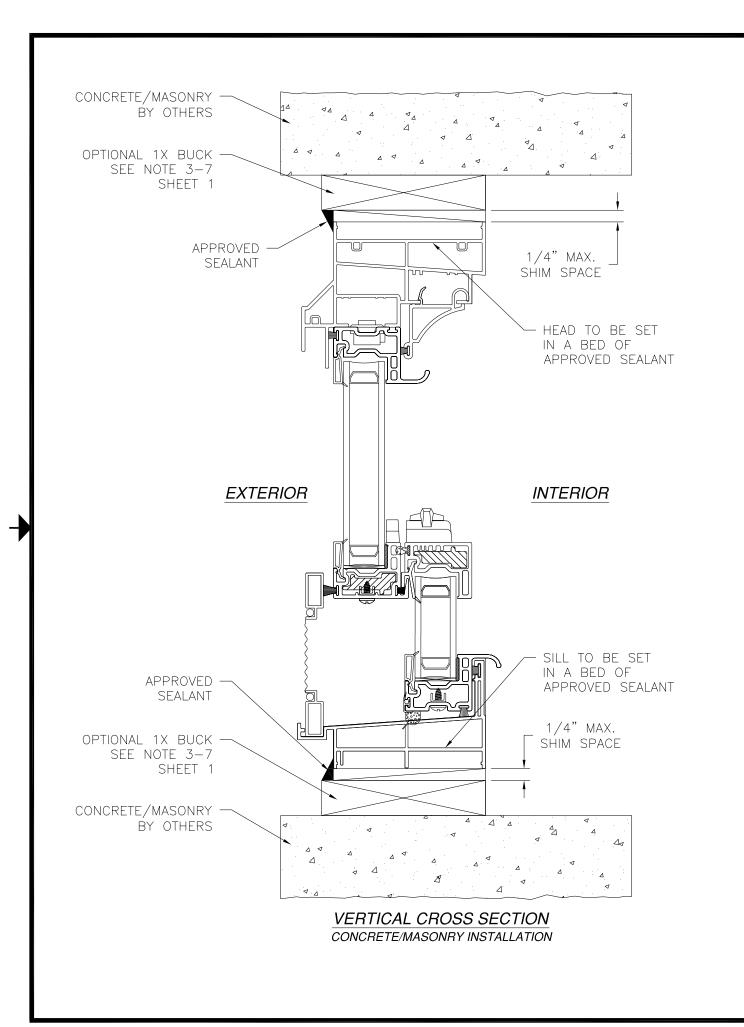
						0:0:::==::00;::;=0=0
WINDOW MART 5760 albert pike royal, ar 71968						TO THE OF THE WAY
SERIES 2745 VINYL DOUBLE HUNG WINDO 40" X 63" NON-IMPACT ELEVATION						101889 101889
DRAWN:		DWG NO.			REV	TINDONAL ENGINE
A.R.		90	3-03479		Α	- Tellier
SCALE NTS	DATE 0	7/30/19	SHEET 2	OF 5		
	1432 WOO	L. ROBERTO LOMA DFORD RD LEWIS 3-0609 rllomas@l	VILLE, NC 2			Luis R. Lomas P.E. TX No.: 101889

DESIGN PRESSURE RATING	IMPACT RATING
±40.0PSF	NONE

40" X 63" UNIT SHOWN. OTHER SIZES APPROVED AS LONG AS FRAME AREA DOES NOT EXCEED 17.5 FT²

	HARDWARE SCHEDULE						
	(2) METAL CAM LOCK WITH KEEPER AT LOCK RAIL WITH MATING KEEPER ON EXTERIOR MEETING RAIL, 10" FROM EACH END						
	(4) PLASTIC FLUSH MOUNT TILT LATCH AT LOCK RAIL AND TOP RAIL, ONE AT EACH END						
	(4) METAL PIVOT BAR AT BOTTOM RAIL AND EXTERIOR MEETING RAIL, ONE AT EACH END.						
	(4) CONSTANT FORCE BALANCE WITH LOCKING TILT SHOE, TWO PER JAMB						
	FIBERGLASS REINFORCEMENT (10000660) AT EXTERIOR MEETING RAIL						
F.	FIBERGLASS REINFORCEMENT (10000662) AT LOCK RAIL						

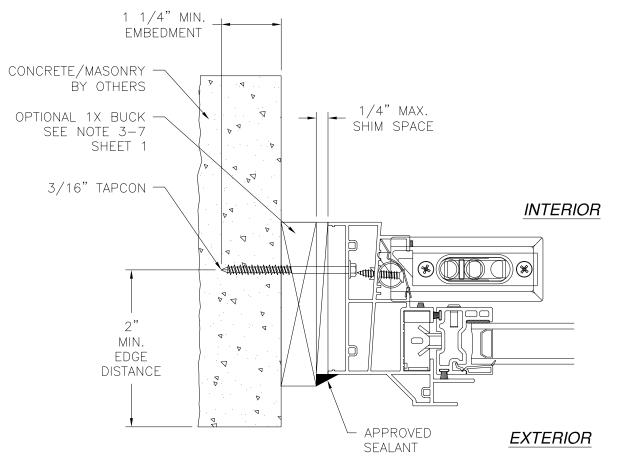




REVISIONS

REV DESCRIPTION DATE APPROVED

A REVISED PER NEW STANDARDS 09/17/2020 R.L.

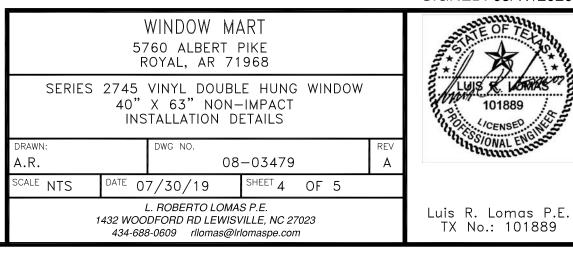


JAMB INSTALLATION DETAIL CONCRETE/MASONRY INSTALLATION

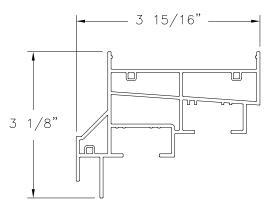
NOTES:

 INTERIOR AND EXTERIOR FINISHES, BY OTHERS, NOT SHOWN FOR CLARITY.
 PERIMETER AND JOINT SEALANT BY OTHERS TO BE DESIGNED IN ACCORDANCE WITH ASTM E2112

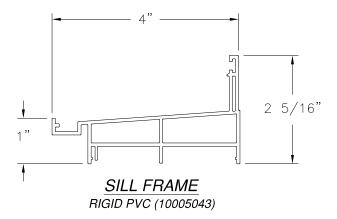
SIGNED: 09/17/2020

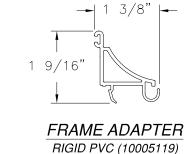


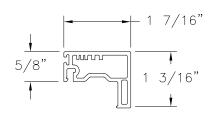
	REVISIONS						
REV	DESCRIPTION	DATE	APPROVED				
А	REVISED PER NEW STANDARDS	09/17/2020	R.L.				



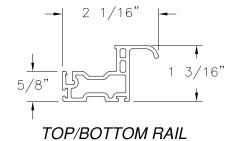
HEAD & JAMB FRAME
RIGID PVC (10005023)



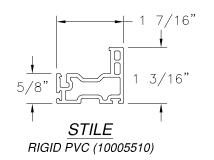


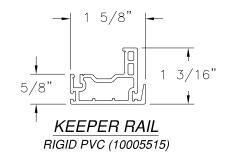


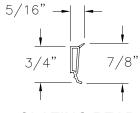
LOCK RAIL
RIGID PVC (10005514)



RIGID PVC (10005480)



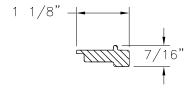




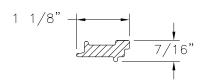
GLAZING BEAD RIGID PVC (10005470)



INTERLOCK GLAZING BEAD
RIGID PVC (10005551)



LOCK RAIL REINFORCEMENT
FIBERGLASS (10000662)



KEEPER RAIL REINFORCEMENT FIBERGLASS (10000660)





SIGNED: 09/17/2020

Luis R. Lomas P.E. TX No.: 101889