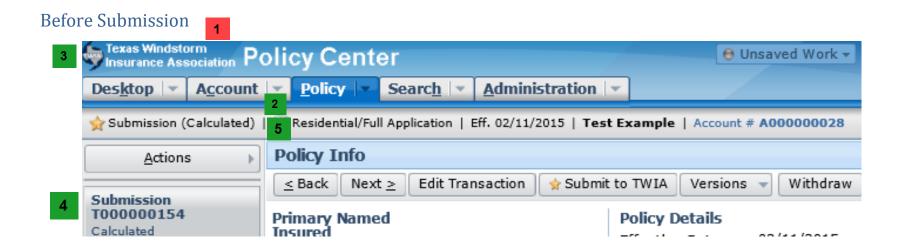


Tab Bar, Info Bar, and Sidebar



After Submission





Account File Summary Screen

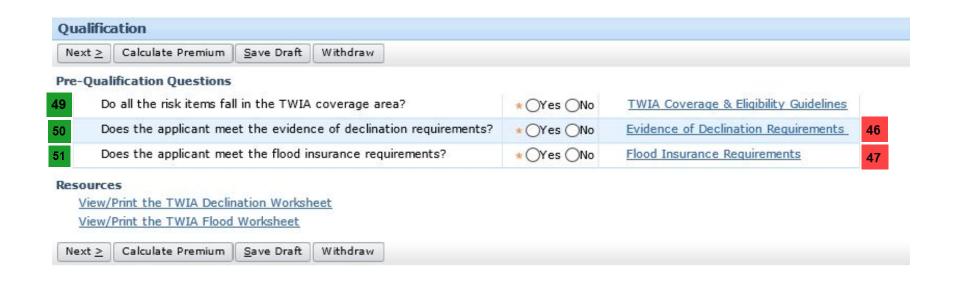




	New Submission
	Create new submission for Test Example (Account #: A000000028)
12	Please choose the desired effective date:
13	Effective Date * 02/11/2015
	Please choose the desired submission type and press 'Continue': Submission Type * Quick Quote • Full Application
5	Policy Type Selection Available Options * Residential *
	Select the desired agency location.
	Agency Location * <none selected=""></none>
	Continue

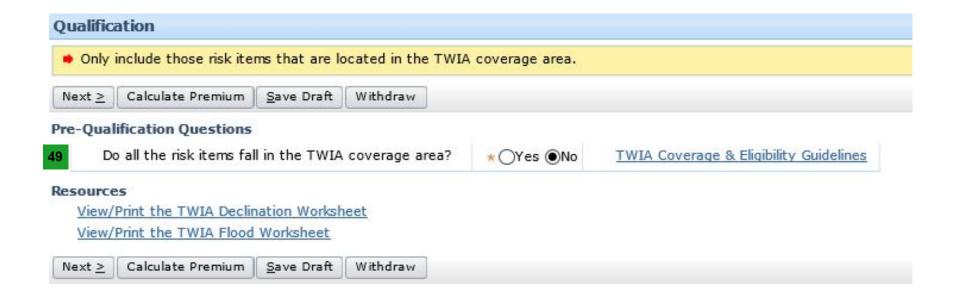


Qualification Screen





Qualification Screen (Coverage Area)

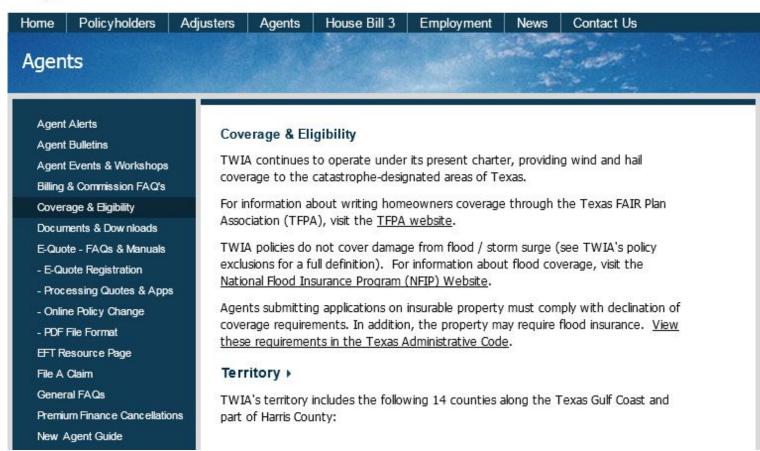




TWIA Coverage & Eligibility Guidelines









Qualification Screen (Declination)





Evidence of Declination Requirements Screen

46

Evidence of Declination (Return to Qualification)

Agents are required to obtain proof of a declination for wind and hail property coverage from a standard market carrier, excluding surplus lines insurers, authorized to write wind and hail coverage in the first tier coastal counties.

By the act of submitting an application for property coverage to TWIA, an agent, acting on behalf of the applicant, is acknowledging possession of the required declination, and intent of maintaining that record. This evidence of a prior declination must be made available to TWIA if specifically requested.

NOTE: The dedination may be either:

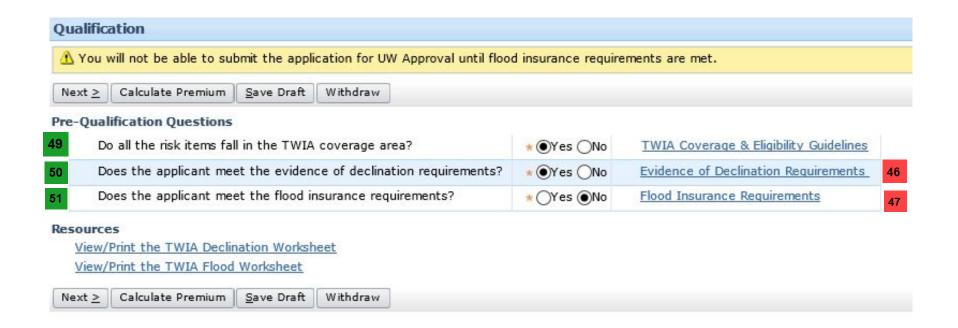
- * a refusal to offer new or renewal wind and hail coverage on the structure, or
- * a refusal to offer basic insurance sought by the applicant that is substantially equivalent to that offered by TWIA.

For example, the lowest deductible offered by a standard market company is greater than that which can be obtained from TWIA. See TWIA Declination Worksheet for criteria.

TWIA Declination Worksheet (PDF Document)



Qualification Screen (Flood Insurance)





Flood Insurance Requirement Screen

47 Flood Insurance Requirement (Return to Qualification)

By the act of submitting an application for property coverage with TWIA, the insured's agent, acting on behalf of the applicant, acknowledges possession of the required evidence of a companion flood insurance policy that provides coverage concurrent with the term of the TWIA policy, and the intent to maintain that record. Flood coverage is required for structures constructed, altered, remodeled, or enlarged on or after September 1, 2009 that are located in flood zones V, VE, and V1-V30.

This requirement applies only if insurance is available from the NFIP for the property location to be insured by TWIA. The flood insurance requirement does not extend to structures being repaired. The flood insurance policy must remain in effect for the duration of the TWIA policy term.

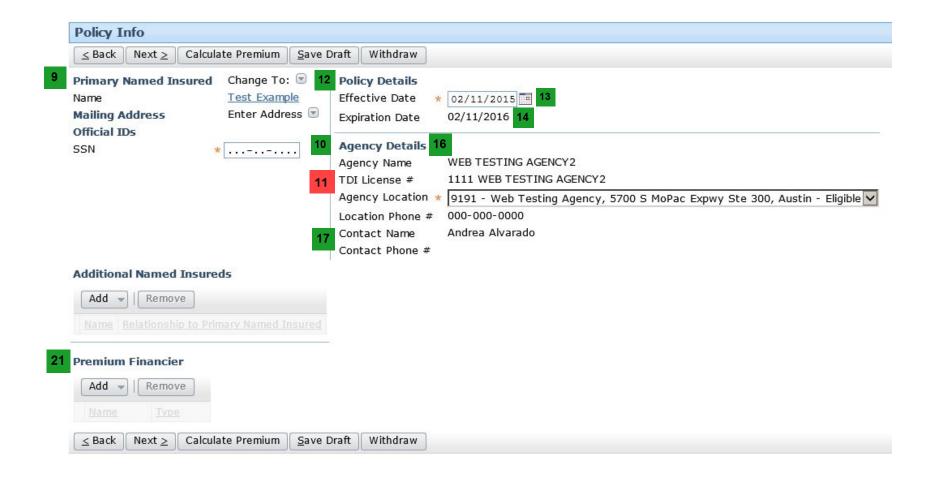
The evidence of a companion flood insurance policy must be made available to TWIA, if specifically requested.

NOTE: TWIA STRONGLY RECOMMENDS THAT AGENTS SOLICIT FLOOD COVERAGE IN ALL FLOOD ZONES.

TWIA Flood Worksheet (PDF Document)

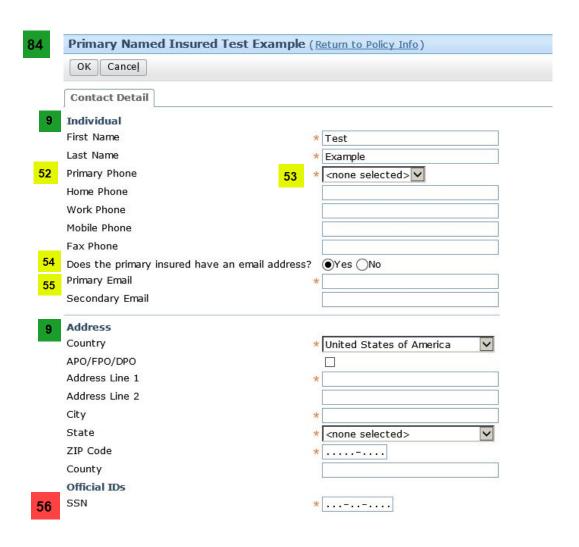


Policy Info Screen



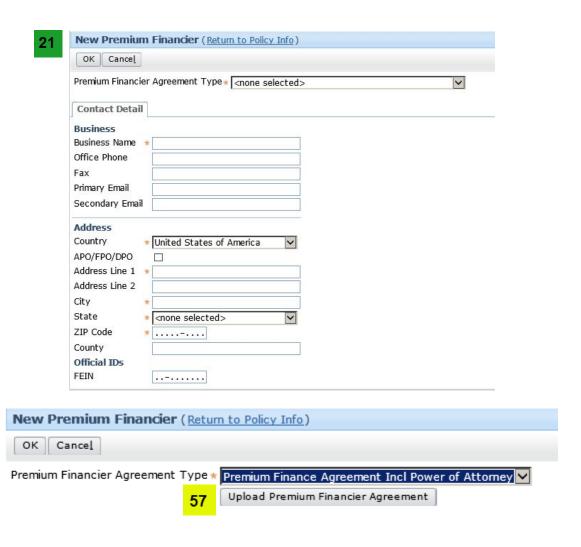


Primary Named Insured Screen





New Premium Financier Screen



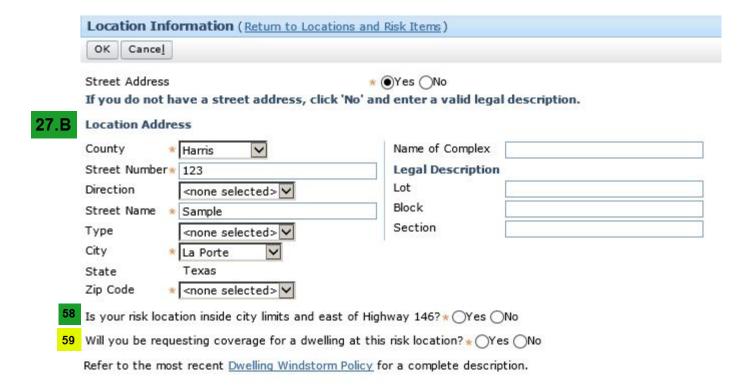


Location Information Screen

Street Address	* ●Yes ○No	
If you do not have a street a	address, click 'No' and enter a valid l	egal description.
Location Address		
County * Aransas	Name of Comple	ex
Street Number* 1234	Legal Descript	tion
Direction <none select<="" td=""><td>ed> V</td><td></td></none>	ed> V	
Street Name * Sample	Block	
Type <none select<="" td=""><td>ed> Section</td><td></td></none>	ed> Section	
City * Aransas Pass	\overline{v}	
State Texas		
Zip Code * 78336 V		
Will you be requesting coverage	ge for a dwelling at this risk location? * (●Yes ○No
Refer to the most recent Dwell	ing Windstorm Policy for a complete des	scription.

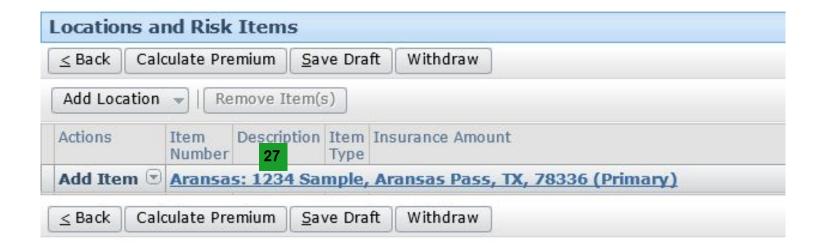


Location Information Screen (Harris County)





Locations and Risk Items Screen





Locations and Risk Items Screen (Add Item)





New Item(s) Screen (Details tab)

	New Item(s)	Return to Locations and Risk Items)				
	OK Cance!					
	Details Covera	ges Additional Interests Property Exclusions				
27.B	Location	Aransas: 1234 Sample, Aransas Pass, TX, 78336				
	Building #					
	Unit #					
	Description	*				
27.A	Note: Descriptio	n appears on both the application summary and the printed declarations page				
	Risk Category	* <none selected=""></none>				
	Risk Item Type	* <none selected=""> <</none>				



New Item(s) Screen (Details tab: Location & MSB information)

	New Item(s) (Return to Locations and Risk Items)						
	OK Cance!						
	Details Coverages Credits and Surcharges Additional Interests Property Exclusions						
27.B	The state of the s						
	Building #						
	Unit #						
	Description * Dwelling 1						
27.A	Note: Description appears on both the application summary and the printed declarations page						
	Risk Category * Residential Structures with the Option to add Personal Property						
	Risk Item Type * Single Family Dwelling						
	Click the 'MSB Website' button to create or update a Marshall & Swift/Boeckh (MSB) valuation. In order to perform an import, you will need to click on 'Assign Policy Number' on the MSB's 'General Information' page (do not include the word "Estimate"), and then mark the valuation complete. To mark the valuation complete, press the 'Finish / Close' button and ensure the 'Complete' radio button is selected. Please return to this screen when finished, enter the MSB "Policy Number" in the fields below, and press						
	'Import MSB Info'.						
	MSB Website						
27. l	MSB Policy # *						
	Confirm MSB # Last Imported: (None)						
	Last Calculated: (None)						



New Item(s) Screen (Details tab: General Information, Additional Details, & Construction Details)

General Information Occupancy Type	
Structure Condition 33	* <none selected=""> V * <none selected=""> V</none></none>
Companion Policy Type	* <none selected=""> ✓</none>
Companion Policy Company	* <none selected=""></none>
Flood Insurance Company	* <none selected=""></none>
Prior TWIA Policy #	- State Stat
Additional Details	
Construction Date	* Month
	27.N
Re-Roof Details	35 Add Remove
	* Date
Subsequent Repairs	36 Add Remove
	* <u>Date</u> * <u>Description</u> Required document(s) been issued for construction?
Additions	Add Remove
	* <u>Date</u> * <u>Description</u> Required document(s) been issued for construction?
Construction Details	
Number of Stories	1
Roof Type Exterior Walls 67	Shingles, Asphalt/Fiberglass Brick on Frame
Exterior Walls Structure is certified as superior construct	



New Item(s) Screen (Details tab: General Information expanded)

General Information

27.F Occupancy Type Primary Dwelling

Structure Condition 33 Excellent

27.R Companion Policy Type HO/Condo Unit Owner/FRO/TDP-3/TFR-3

Desire Wind Driven Rain Coverage? Yes

27.S Companion Policy Company Affiliated Fm Insurance Company

62 Amount of Insurance for this item provided by Companion Policy \$160,000.00

63 Flood Insurance Company Affiliated Fm Insurance Company

64 Amount of Insurance for this item provided by Flood Policy \$160,000.00

Prior TWIA Policy # 99999900



New Item(s) Screen (Details tab: Additional Details expanded)

Variation 1

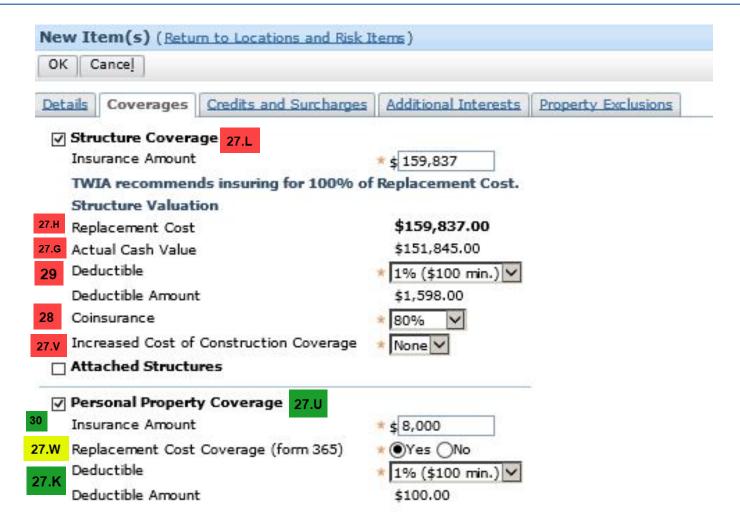


Variation 2





New Item(s) Screen (Coverages tab)





New Item(s) Screen (Credits and Surcharges tab)

New I	tem(s) (Ret	um to Locations and Risk Ite	ems)	
OK	Cance <u>l</u>	27.Z		
Details	Coverages	Credits and Surcharges	Additional Interests	Property Exclusions
AB 🗌 Bu	ilding Code C	redit		
		lue Roof (Form 400)		
		ige Exclusion for Hail Resis		rm 420)
**************************************		Surcharge Will Be Applied		5 6 5
∐ Ex	ception Unde	er Chapter 2210.259 of the	e lexas Insurance Co	de



New Item(s) Screen (Credits and Surcharges tab: Expansion A)

OK Cancel 27.Z	
Details Coverages Credits and Surcharges Additional Interests Property Exclusion	ons
☑ Building Code Credit	
Risk Location / Building Code Class	* <none selected=""> 🗸</none>
If a structure qualifies for the ASCE building code credit, please select the WRO	option.
☑ Actual Cash Value Roof (Form 400)	
Is the roof covering curling, cracking or missing shingles? 68	* OYes ONo
Is the roof covering showing signs of significant deterioration? 69	* OYes ONo
☑ Cosmetic Damage Exclusion for Hail Resistant Roof Credit (Form 420)	
Do you have a roofing installation form completed by an authorized roofing company representative?	* OYes ONo
Do you have a Form 420 that has been signed by the insured?	* OYes ONo
Do you have a WPI8 certificate for the roof or was the roof installed prior to 01/01/1988?	* OYes ONo
Hail Resistant Roof Class 34	* <none selected=""> 🗸</none>
Installation Year	* <none selected=""> V</none>
✓ WPI-8 Waiver (Surcharge Will Be Applied)	1.5
You are requesting to waive the WPI-8 requirement for this item. Please confi Compliance has not been issued and eligibility requirements are met. For an it least one instance of original construction, repairs, additions or structural alte or after 01/01/1988 but before 06/19/2009. Any construction instance that c will require a WPI-8.	em to be eligible for the waiver, at rations must have commenced on
Please note that a surcharge will be applied, and eligibility will be reviewed by	TWIA.
Exception Under Chapter 2210.259 of the Texas Insurance Code	



New Item(s) Screen (Credits and Surcharges tab: Expansion B)

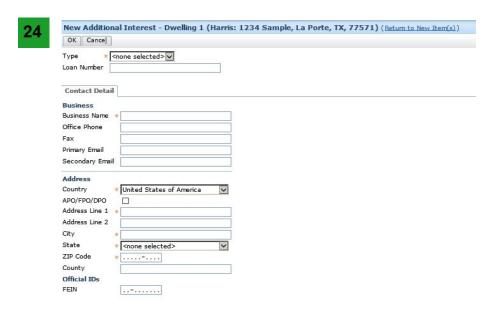
K Cancel	27.Z			
Details Coverages	Credits and Surcharges	Additional Interests	Property Exclusions	
☑ Building Code	Credit			
Risk Location / I	Building Code Class			* <none selected=""></none>
If a structure o	ualifies for the ASCE building	g code credit, pleas	e select the WRC o	ption.
☑ Actual Cash Va	lue Roof (Form 400)			
Is the roof cove	ring curling, cracking or missing	g shingles? 68		* OYes ONo
Is the roof cove	ring showing signs of significar	nt deterioration? 69		* OYes ONo
✓ Cosmetic Dam	age Exclusion for Hail Resist	ant Roof Credit (Fo	rm 420)	
Do you have a representative?	oofing installation form complet	ted by an authorized	roofing company	* OYes ONo
Do you have a f	orm 420 that has been signed	by the insured?		* OYes ONo
Do you have a \ 01/01/1988?	VPI8 certificate for the roof or	was the roof installe	d prior to	* OYes ONo
Hail Resistant R	of Class 34			* <none selected=""></none>
Installation Yea				* <none selected=""> V</none>
WPI-8 Waiver	Surcharge Will Be Applied)			
	er Chapter 2210.259 of the T	exas Insurance Co	de	
insurer on or a time period. B	his property meets the exce fter June 19, 2009, through I submitting this application application at the regular Todingly.	December 31, 2015 under the criteria	that are also missi set by Statute 2210	ing one or more WPI-8s f 0.259 (i.e. Senate Bill 170



New Item(s) Screen (Additional Interests tab)



New Additional Interest Screen



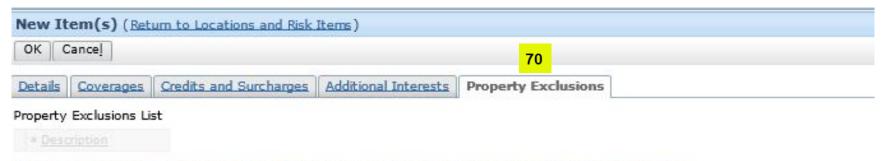


New Item(s) Screen (Additional Interests tab continued)





New Item(s) Screen (Property Exclusions tab)



This tab is only to view property items that have been specifically excluded by TWIA Underwriting.

Additional coverage exclusions are listed in the Policy Jacket (contract) and/or may exist in any attached policy forms. Please consult the Policy Jacket (contract) and any applicable forms for additional information on exclusions.



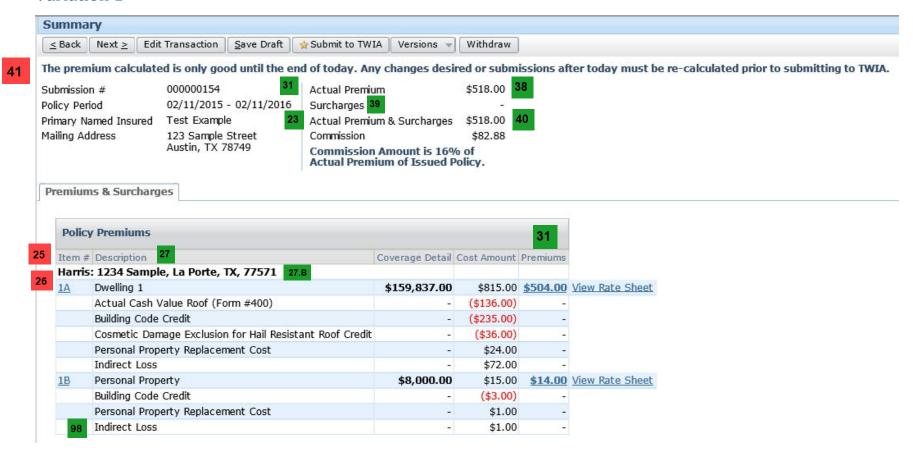
Locations and Risk Items (Scheduled)





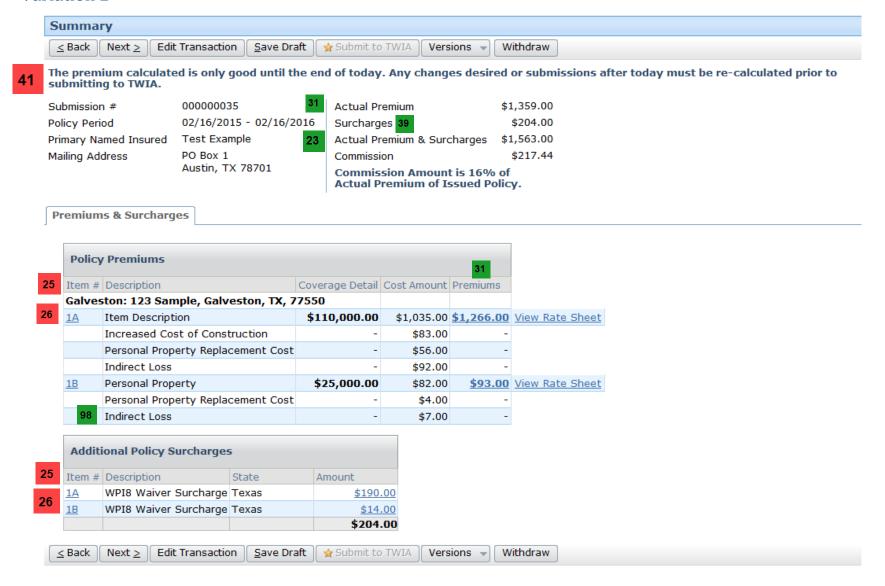
Summary Screen

Variation 1



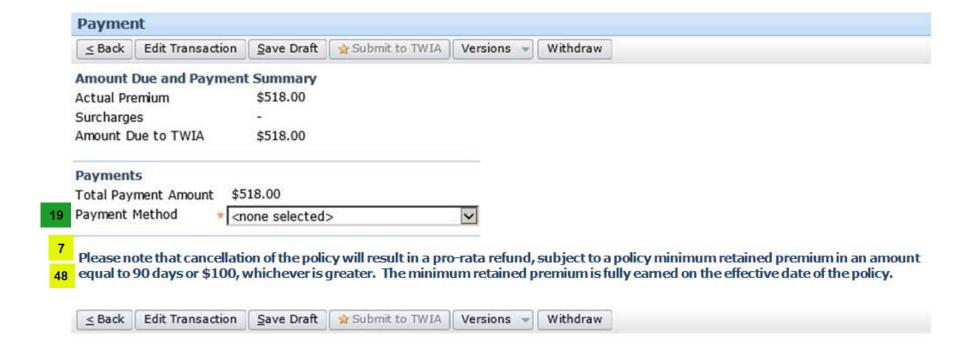


Variation 2





Payment Screen





Required Documentation Screen

Required Documentation

Part 1 - Before Submitting Transaction To TWIA

- 72 Before pressing 'Continue', please ensure that you have provided the documents highlighted below to TWIA by uploading them to this transaction.
- 73 If a signed copy of a TWIA form is required, you may download it from the <u>Documents and Downloads</u> section of our website.

If the documentation has not yet been uploaded or if you are unsure as to which documentation you have included, please press 'Cancel/Return' and click on the 'Documents' link in the Tools menu. From there you can view all documentation that is associated with the transaction and make any necessary additions/corrections. Credits will be removed from an item if the appropriate documentation is not uploaded.

Once you have confirmed that all required documentation has been uploaded, please re-initate the submission process via the 'Payment' screen.

You may be contacted by a TWIA underwriter prior to issuance to provide further documentation. Failure to provide all required documentation could result in rejection of the application.



Part 2 - After Submitting Transaction to TWIA



Submission Acknowledgement Screen 74

Submission Acknowledgement

- Please print the payment coupon and mail to TWIA with a check for the full amount due. Once payment is received, your application will be processed according to TWIA underwriting guidelines. For additional information, please click here to access the TWIA Instructions and Guidelines manual.
- This submission will not be processed until the payment and payment coupon are received. Payment received without an accompanying coupon will be returned. Coverage will be effective for eligible applications on the date payment is received by TWIA, the date mailed if sent by one of the four approved methods, or a later date if requested. If payment and coupon are not received within 14 days, your submission will be voided and the coverage requested in your application will not be issued. It will be necessary for you to resubmit your application if coverage is still desired.

After pressing the 'Continue' button, a PDF of the transaction summary and the payment coupon will be available for printing.

Coverage requests will not be reviewed by TWIA before payment is received.

Submission Certification

☐ Yes, I certify that the information provided is correct to the best of my knowledge.

Continue

Cancel/Return



Submission Information

Submission Information

Thank you! Your Submission (#T000000154) has been received by TWIA. You have indicated that your payment will be mailed. Your Submission will be processed according to TWIA Underwriting guidelines. Coverage will not be in effect before payment is received and the effective date of coverage is verified. No claims for loss will be reviewed prior to receipt of payment.

To retrieve a PDF copy of the transaction summary, click the "View your submission" link below, and then select Documents from the Tools menu.

- View your submission (#T000000154)
- . Go to the submission manager for this account
- Go to your desktop



Submission Acknowledgement Screen (Submission Certification)

Submission Acknowledgement 74

A PDF of the transaction summary is available via the Documents link in the Tools menu.

Submission Certification

Yes, I certify that the information provided is correct to the best of my knowledge.

Submission certification was completed on Fri Mar 13, 2015 at 10:17:47 CDT by Andrea Alvarado 44