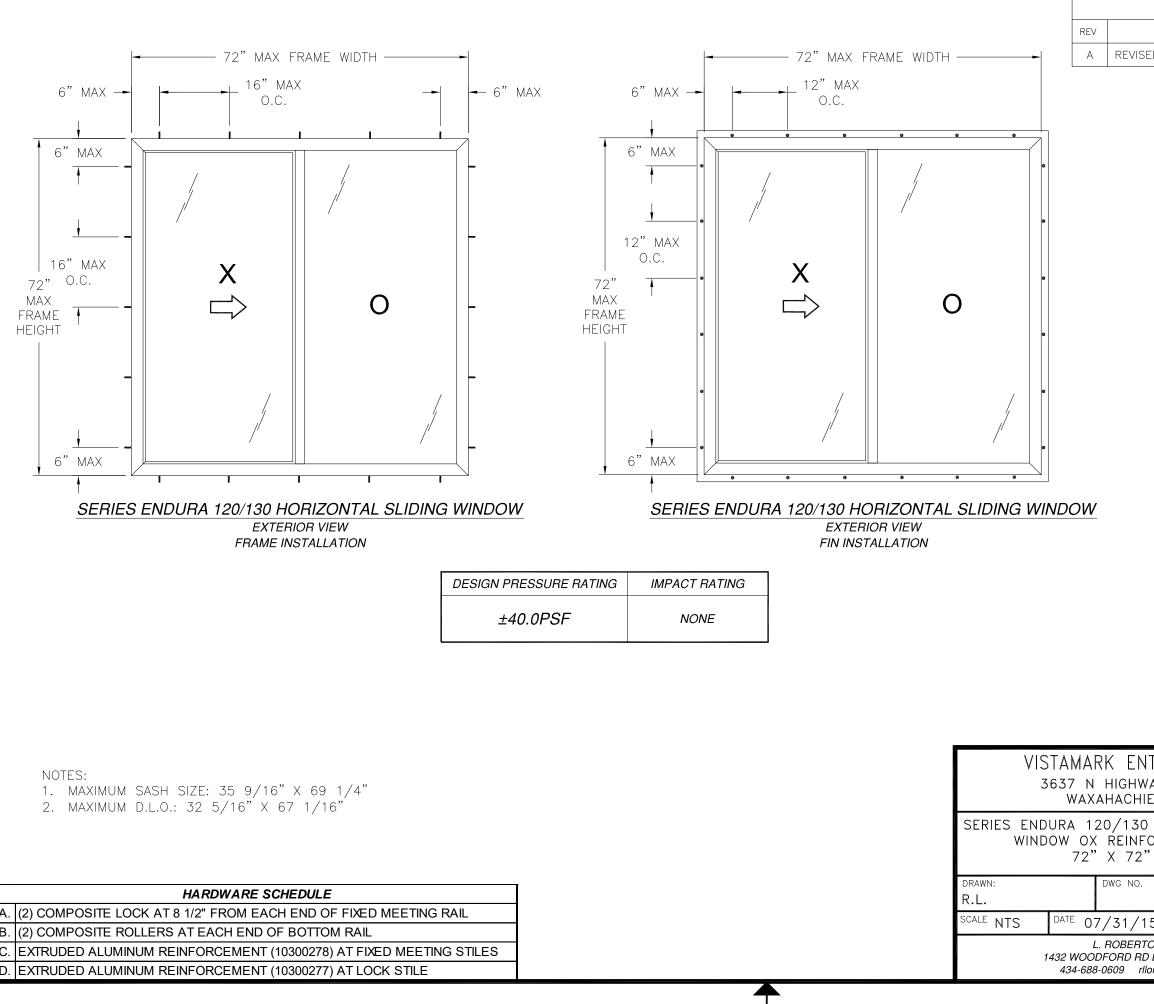
REVISIONS						
REV	DESCRIPTION	DATE	APPROVED			
А	REVISED PER TDI COMMENTS	07/16/19	R.L.			

NOTES:

- 1. THE PRODUCT SHOWN HEREIN IS DESIGNED AND MANUFACTURED TO COMPLY WITH REQUIREMENTS OF THE 2006 IBC AND 2006 IRC WITH STATE OF TEXAS MODIFICATIONS. AND WITH THE 2009 IBC, 2009 IRC, 2012 IBC, 2012 IRC, 2015 IBC AND 2015 IRC.
- 2. WOOD FRAMING AND MASONRY OPENING TO BE DESIGNED AND ANCHORED TO PROPERLY TRANSFER ALL LOADS TO STRUCTURE. FRAMING AND MASONRY OPENING IS THE RESPONSIBILITY OF THE ARCHITECT OR ENGINEER OF RECORD.
- 3. 1X BUCK OVER MASONRY/CONCRETE IS OPTIONAL.
- 4. WHERE SHIM OR BUCK THICKNESS IS LESS THAN 1-1/2" WINDOW UNITS MUST BE ANCHORED THROUGH THE FRAME IN ACCORDANCE WITH MANUFACTURER'S PUBLISHED INSTALLATION INSTRUCTIONS. ANCHORS SHALL BE SECURELY FASTENED DIRECTLY INTO MASONRY, CONCRETE OR OTHER STRUCTURAL SUBSTRATE MATERIAL.
- 5. WHERE WOOD BUCK THICKNESS IS 1-1/2" OR GREATER, BUCK SHALL BE SECURELY FASTENED TO MASONRY, CONCRETE OR OTHER STRUCTURAL SUBSTRATE. WINDOW UNITS MAY BE ANCHORED THROUGH FRAME TO SECURED WOOD BUCK IN ACCORDANCE WITH MANUFACTURER'S PUBLISHED INSTALLATION INSTRUCTIONS.
- 6. WHERE 1X BUCK IS NOT USED DISSIMILAR MATERIALS MUST BE SEPARATED WITH APPROVED COATING OR MEMBRANE. SELECTION OF COATING OR MEMBRANE IS THE RESPONSIBILITY OF THE ARCHITECT OR ENGINEER OF RECORD.
- 7. BUCKS SHALL EXTEND BEYOND WINDOW INTERIOR FACE SO THAT FULL FRAME SUPPORT IS PROVIDED.
- 8. FOR FIN INSTALLATION SHIM AS NEEDED. FOR FRAME INSTALLATION SHIM AS REQUIRED AT EACH ANCHOR LOCATION WITH LOAD BEARING SHIM. SHIM WHERE SPACE OF 1/16" OR GREATER OCCURS. MAXIMUM ALLOWABLE SHIM STACK TO BE 1/4".
- 9. SHIMS SHALL BE LOCATED, APPLIED AND MADE FROM MATERIALS AND THICKNESS CAPABLE OF SUSTAINING APPLICABLE LOADS.
- 10. WIND LOAD DURATION FACTOR Cd=1.6 WAS USED FOR WOOD ANCHOR CALCULATIONS.
- 11. FRAME MATERIAL: EXTRUDED RIGID PVC.
- 12. UNITS MUST BE GLAZED PER ASTM E1300-04/09.
- 13. APPROVED IMPACT PROTECTIVE SYSTEM IS REQUIRED FOR THIS PRODUCT IN WIND BORNE DEBRIS REGIONS.
- 14. FOR ANCHORING THROUGH FIN INTO WOOD FRAMING OR 2X BUCK USE #8 WOOD SCREWS WITH SUFFICIENT LENGTH TO ACHIEVE A 1 1/4" MINIMUM EMBEDMENT INTO SUBSTRATE. LOCATE ANCHORS AS SHOWN IN ELEVATIONS AND INSTALLATION DETAILS.

- 15. FOR ANCHORING THROUGH FRAME INTO WOOD FRAMING OR 2X BUCK USE #10 WOOD SCREWS WITH SUFFICIENT LENGTH TO ACHIEVE A 1 1/4" MINIMUM EMBEDMENT INTO SUBSTRATE. LOCATE ANCHORS AS SHOWN IN ELEVATIONS AND INSTALLATION DETAILS.
- 16. FOR ANCHORING THROUGH FRAME INTO MASONRY/CONCRETE USE 3/16" TAPCONS WITH SUFFICIENT LENGTH TO ACHIEVE A 1 1/4" MINIMUM EMBEDMENT INTO SUBSTRATE WITH 2" MINIMUM EDGE DISTANCE. LOCATE ANCHORS AS SHOWN IN ELEVATIONS AND INSTALLATION DETAILS.
- 17. FOR ANCHORING THROUGH FRAME INTO METAL STRUCTURE USE #10 SMS OR SELF DRILLING SCREWS WITH SUFFICIENT LENGTH TO ACHIEVE 3 THREADS MINIMUM BEYOND STRUCTURE INTERIOR WALL. LOCATE ANCHORS AS SHOWN IN ELEVATIONS AND INSTALLATION DETAILS.
- 18. ALL FASTENERS TO BE CORROSION RESISTANT.
- 19. INSTALLATION ANCHORS SHALL BE INSTALLED IN ACCORDANCE WITH ANCHOR MANUFACTURER'S INSTALLATION INSTRUCTIONS AND ANCHORS SHALL NOT BE USED IN SUBSTRATES WITH STRENGTHS LESS THAN THE MINIMUM STRENGTH SPECIFIED BELOW: A. WOOD: MINIMUM SPECIFIC GRAVITY OF G=0.42
 - B. CONCRETE: MINIMUM COMPRESSIVE STRENGTH OF 2,000 PSI.
 - C. MASONRY: HOLLOW/FILLED BLOCK PER ASTM C90 WITH f'm=2,000PSI MINIMUM.
 - D. METAL STRUCTURE: STEEL 18GA (.048") FY=33KSI/FU=52KSI OR
- ALUMINUM 6063-T5 FU=30KSI .048" THICK MINIMUM. 20. APPROVED CONFIGURATIONS: OX, XO.

							SIGNED: 08/29/2019
		VISTAMARK ENTERPRISES, LLC 3637 n highway 77, suite c waxahachie, tx 75165				OF TE SAM	
		SERIES ENDURA 120/130 PVC HORIZONTAL SLIDING WINDOW OX REINFORCED NON-IMPACT NOTES					
	TABLE OF CONTENTS	DRAWN:		DWG NO.		REV	SSIONAL ENG
SHEET NO.	DESCRIPTION	R.L.		08	8-02764	А	- eeffillee
1	NOTES	^{SCALE} NTS	DATE 0	7/31/15	SHEET 1 OF 7		
2 - 3	ELEVATIONS	L. ROBERTO LOMAS P.E.			Luis R. Lomas P.E.		
4 - 7	INSTALLATION DETAILS	1432 WOODFORD RD LEWISVILLE, NC 27023 434-688-0609 rllomas@lrlomaspe.com			TX No.: 101889		
	↑						



DESCRIPTION	DATE	APPROVED
ED PER TDI COMMENTS	07/16/19	R.L.
	SIGNED: (08/29/2019
NTERPRISES, LLC VAY 77, SUITE C IE, TX 75165 O PVC HORIZONTAL SLIDING ORCED NON-IMPACT " ELEVATION 08-02764 REV A	0. 0.	NSED ON NOT
15 SHEET 2 OF 7 TO LOMAS P.E. D LEWISVILLE, NC 27023 Ilomas@Irlomaspe.com		omas P.E. 101889

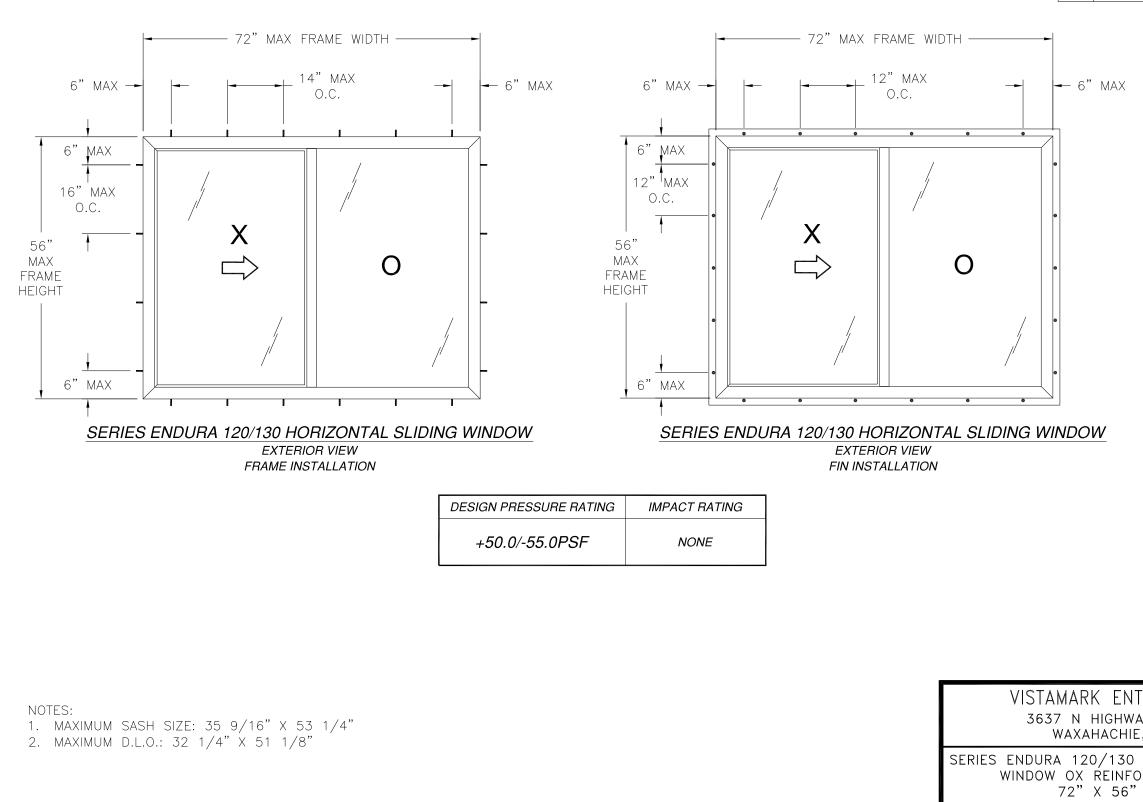


DRAWN:

SCALE NTS

R.L.

 \frown



HARDWARE SCHEDULE

(2) COMPOSITE LOCK AT 8 1/2" FROM EACH END OF FIXED MEETING RAIL

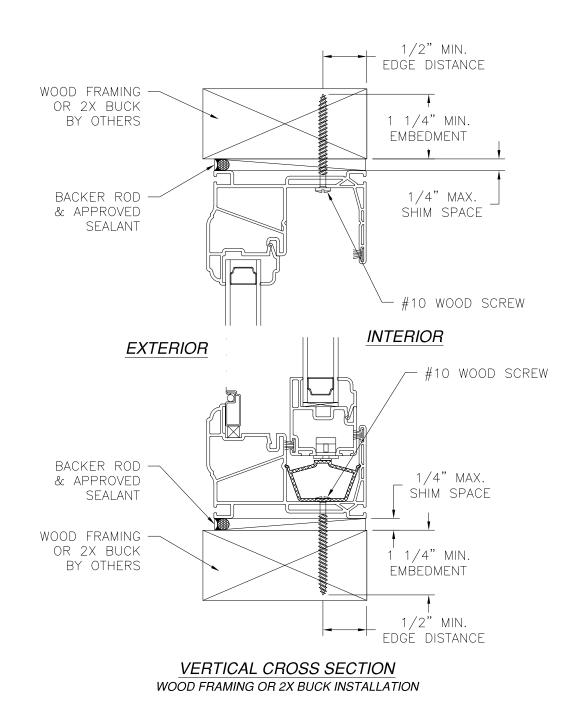
(2) COMPOSITE ROLLERS AT EACH END OF BOTTOM RAIL

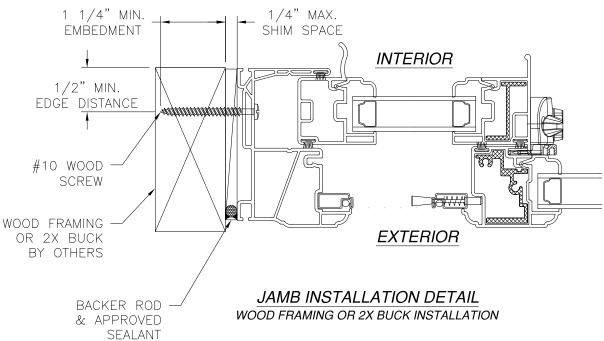
EXTRUDED ALUMINUM REINFORCEMENT (10300278) AT FIXED MEETING STILES

EXTRUDED ALUMINUM REINFORCEMENT (10300277) AT LOCK STILE

				REVISIONS		
	REV		DE	SCRIPTION	DATE	APPROVED
	A	REVISED	PER TDI	COMMENTS	07/16/19	R.L.
		MAX	PER TDI	COMMENTS	07/16/19	R.L.
					SIGNED:	08/29/2019
3637	7 N I		Y 77, S	SES, LLC SUITE C 165	A NORTH AND	DF TE TE TE TE TE
IDOW	0X 72"	0/130 F REINFOF X 56"	RCED N	RIZONTAL SLIDING ON-IMPACT ION REV		INSED NIL ENGINE
DATI	= 07/	/31/15 ROBERTO L		2764 A ^{ET} 3 OF 7		
	WOODF	ORD RD LE 609 rllom	WISVILLE	, NC 27023		omas P.E. 101889







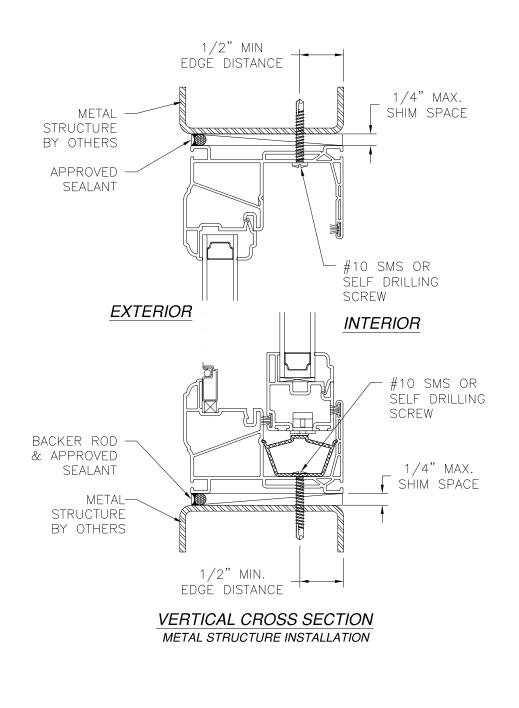
NOTES:

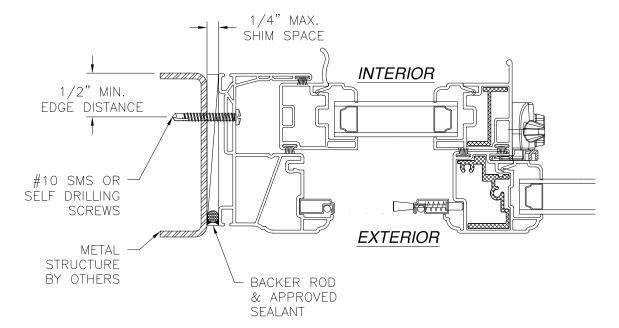
- 1. INTERIOR AND EXTERIOR FINISHES, BY OTHERS, NOT SHOWN FOR CLARITY.
- 2. PERIMETER AND JOINT SEALANT BY OTHERS TO BE DESIGNED IN ACCORDANCE WITH ASTM E2112

						SIGNED: 08/29/2019
	TAMA 637 n wax	DF THE OF				
SERIES ENDURA 120/130 PVC HORIZONTAL SLIDING WINDOW OX REINFORCED NON-IMPACT INSTALLATION DETAILS						
DRAWN:		DWG NO.			REV	CURNING CONAL ENGLA
R.L.		08	-02764		А	
^{SCALE} NTS	DATE 0	7/31/15	SHEET 4	OF 7		
L. ROBERTO LOMAS P.E. 1432 WOODFORD RD LEWISVILLE, NC 27023 434-688-0609 rllomas@lrlomaspe.com						Luis R. Lomas P.E. TX No.: 101889

REVISIONS		
DESCRIPTION	DATE	APPROVED
ED PER TDI COMMENTS	07/16/19	R.L.







JAMB INSTALLATION DETAIL METAL STRUCTURE INSTALLATION

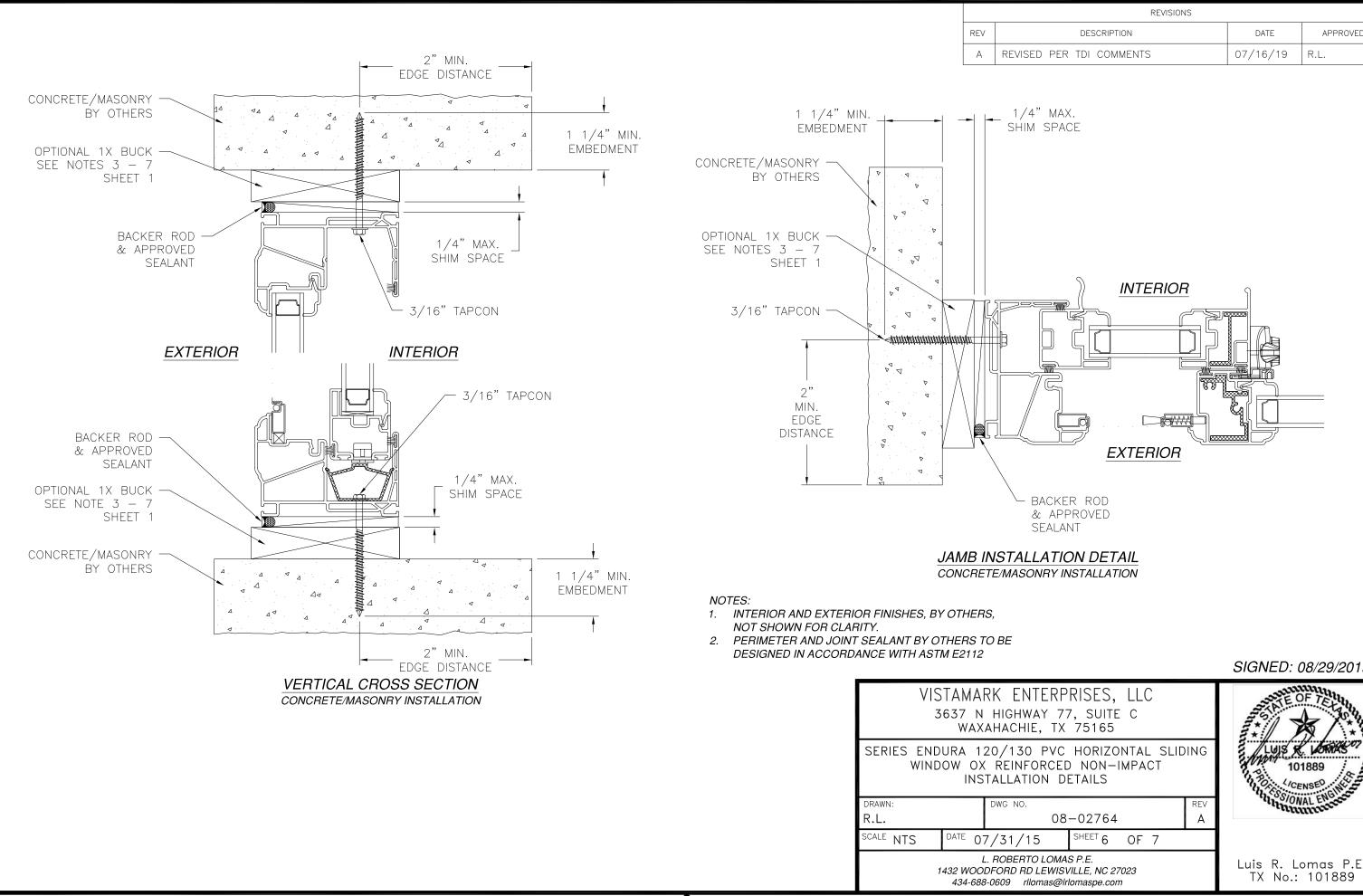
NOTES:

 \frown

- 1. INTERIOR AND EXTERIOR FINISHES, BY OTHERS, NOT SHOWN FOR CLARITY.
- 2. PERIMETER AND JOINT SEALANT BY OTHERS TO BE DESIGNED IN ACCORDANCE WITH ASTM E2112

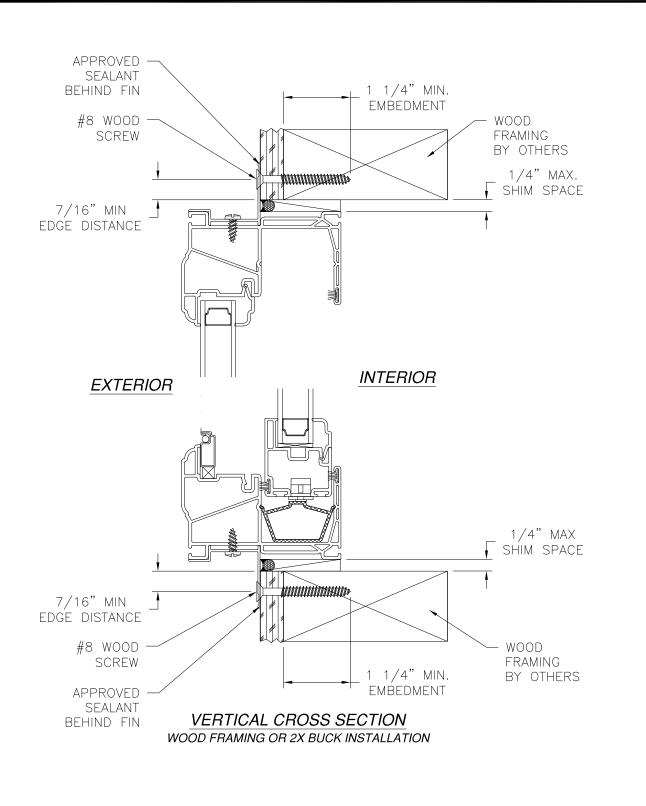
, סר	ANCE WITH AST	M E2112				SIGNED: 08/29/2019
		3637 N	RK ENTERI highway 7 ahachie, t>			A STATE OF TELESON
	SERIES END WIND	URA 1: OW OX INS	LUIS & LOWAS 101889			
	DRAWN: R.L.		dwg no. O8	8-02764	REV A	CINNIL ENGE
	SCALE NTS	DATE 0	7/31/15	SHEET 5 OF 7		
	L. ROBERTO LOMAS P.E. 1432 WOODFORD RD LEWISVILLE, NC 27023 434-688-0609 rilomas@Irlomaspe.com					Luis R. Lomas P.E. TX No.: 101889

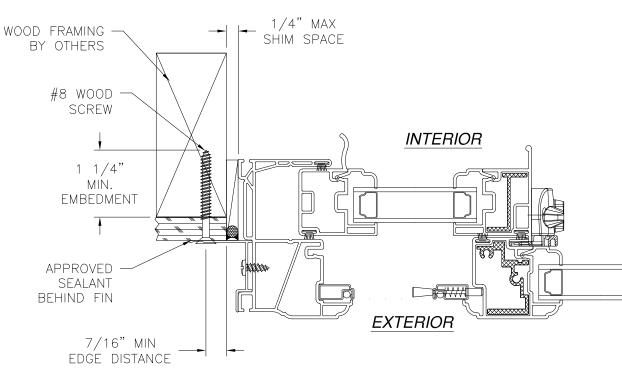
REVISIONS		
DESCRIPTION	DATE	APPROVED
ED PER TDI COMMENTS	07/16/19	R.L.



REVISIONS		
DESCRIPTION	DATE	APPROVED
ED PER TDI COMMENTS	07/16/19	R.L.

		SIGNED: 08/29/2019
TERPRISES, LLC ay 77, suite c e, tx 75165	OF TE SAM	
PVC HORIZONTAL SLID ORCED NON-IMPACT ON DETAILS	ING	
08-02764	rev A	and signal Engrand
5 ^{Sheet} 6 OF 7		
O LOMAS P.E.) LEWISVILLE, NC 27023 omas@Irlomaspe.com		Luis R. Lomas P.E. TX No.: 101889





JAMB INSTALLATION DETAIL WOOD FRAMING OR 2X BUCK INSTALLATION

NOTES:

T

- 1. INTERIOR AND EXTERIOR FINISHES, BY OTHERS, NOT SHOWN FOR CLARITY.
- 2. PERIMETER AND JOINT SEALANT BY OTHERS TO BE DESIGNED IN ACCORDANCE WITH ASTM E2112

	-				SIGNED: 08/29/2019	
VISTAMA 3637 n Wat	OF TELES					
WINDOW O	SERIES ENDURA 120/130 PVC HORIZONTAL SLIDING WINDOW OX REINFORCED NON-IMPACT INSTALLATION DETAILS					
DRAWN:	DWG NO.			REV	CURRENCE CONAL ENCOCO	
R.L.	08	-02764		A		
SCALE NTS DATE (7/31/15	^{Sheet} 7 C)F 7			
	L. ROBERTO LOMA DDFORD RD LEWIS 88-0609 rilomas@li	VILLE, NC 27023	3		Luis R. Lomas P.E. TX No.: 101889	

REVISIONS								
REV	DESCRIPTION	DATE	APPROVED					
А	REVISED PER TDI COMMENTS	07/16/19	R.L.					